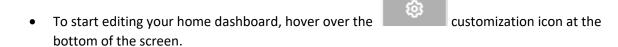
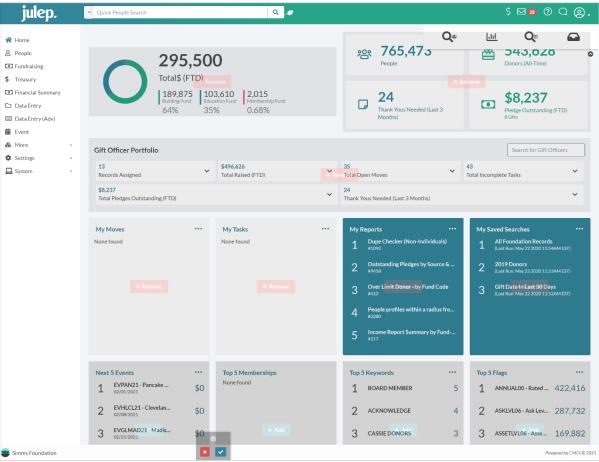
ulep. Home Dashboard Layout Customization

With this customization tool, you can add, remove, or move items on your **Home Dashboard**. This will allow you to tailor your home dashboard to your needs. These custom settings will be saved to your user account, and will be applied to the unique database you save them in.

Customizing the Home Dashboard

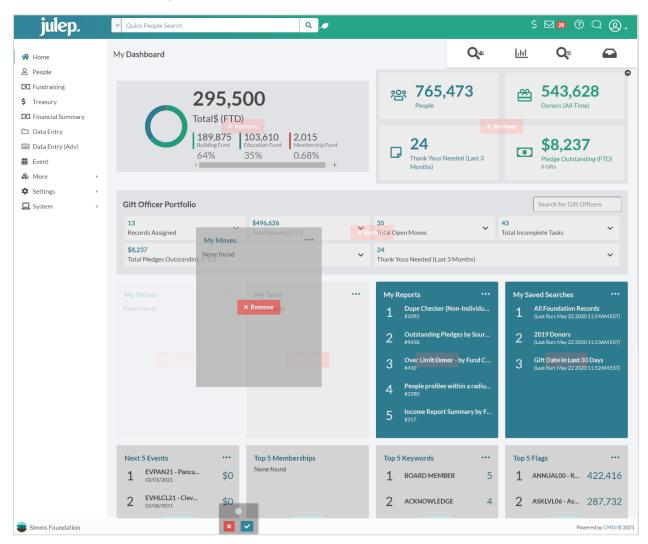


- Click the green icon that appears below
- This will enable customization mode. Hover over the Dashboard items prompting you to Remove, Add, or Move them.



Remove – Click to remove an item from the dashboard view
 Add – Click to add an item to the dashboard view.

 Move – To move panels locations on the Home Dashboard, simply click and drag a panel to a new spot in the list.



• Once you have made your changes, click the button in the customization icon to save your changes or to cancel.